-	
2	
3	Original Research Article
4	AGRO-POTENTIALITY OF TREATED PAPERBOARD MILL
5	EFFLUENT ALONG WITH ORGANIC AMENDMENTS ON
6	GROWTH AND YIELD CHARACTERISTICS OF OKRA
7	
8	Karthika Velusamy ¹ and Dr. C. Udayasoorian ²
9	
10 11	¹ Research scholar, Department of Environmental Sciences, Tamil Nadu Agricultural University, Coimbatore.
12 13	² Professor, Dryland Agriculture Research Station - Centre of Excellence for Dry Farming, Chettinad, TNAU.
14	

15 ABSTRACT

1

16 Field experiment was conducted in Indian Tobacco Company - Paperboards and Specialty Papers Division (ITC-PSPD) model farm, Thekkampatti, Mettupalayam, Coimbatore District, Tamil Nadu to assess the 17 18 impact of ITC treated effluent and solid wastes on crop growth, yield and guality of okra and soil. The experiment was a 7x2 factorial arranged in a randomized complete block design (RCBD) and replicated three 19 20 times. The treatment combinations consisted of seven amendments and two sources of irrigation water (well water and effluent water). The seven amendments were T₁-Control 100 % NPK, T₂-FYM 25 t ha⁻¹+NPK, T₃-ETP Sludge 5 t ha⁻¹+NPK, T₄-Biochar 2.5 t ha⁻¹+NPK, T5-Vermicompost 3.5 t ha⁻¹+NPK, T₆-Pressmud 6 t ha⁻¹ 21 22 23 +NPK and T₇-Fly ash 5 t ha⁻¹+NPK. Plant spacing used was 45 x 30 cm and irrigated at weekly intervals. The 24 treated paperboard mill effluent and solid wastes generated from ITC (PSPD), Unit: Kovai for cultivating okra resulted in increased yield (37.8 per cent) and growth characteristics along with the application of 25 vermicompost. This is because of the nutrients present in the treated paperboard mill effluent. The scientific 26 ways and means of recycling this wastewater in an integrated, eco friendly manner is the main objective of this 27 28 study. 29

30 Key words: Effluent irrigation, Okra, Paper and pulp industry, Vermicompost

31 1. INTRODUCTION

32 Paper and pulp industry is categorized under 17 most polluting industries due to discharge of large volumes of black coloured liquor with high nutrients. It ranks third in the world in terms of utilization of fresh 33 water for processing. The paper mills generating appreciable quantities of solid wastes and effluent every day. 34 The average quantity of water consumed for each tonne of paper produced is about 300 m³ and this significant 35 amount recur as effluent causing wide spread of environmental pollution [1]. Utilization of this wastewater for 36 irrigation purpose makes the soil healthier due to the presence of plant nutrients [2]. Some researchers had 37 reported that the nutrient status of soil like N. P and K has been increased with proper application of paper mill 38 39 wastewater [3]. The crop yield and growth also showed positive correlation with the increasing dose of irrigating 40 paper mill waste water and application of sludge compost up to certain limits [4].

Udayasoorian and Ponmani [5] revealed that the yield of chillies and brinjal under treated paperboard mill effluent irrigation was higher than well water irrigation. The pH, electrical conductivity, organic carbon, 43 cation exchange capacity and exchangeable cationic activities were improved in effluent irrigated soils over the years, without any deterioration on crop quality [6]. The paper mill effluent at 25 per cent concentration showed 44 maximum growth performance in Trigonella foenum-graecum (fenugreek) [7]. The effluent from Nilakotai paper 45 mill exceeds the parameters fixed by World Health organisation (WHO) in terms of pH, colour, odour, 46 47 temperature electrical conductivity, total dissolved solids, biological oxygen demand, chemical oxygen demand, 48 sodium, calcium and magnesium [8]. Manika et al. [9] reported that the paper industry effluent of Nagaon paper 49 mill in Assam contains 3.11±2.2 parts per million (ppm) of phosphorus and 46.88±10.3 ppm of potassium. The paper industry effluent also contains 278.5±4.1 ppm of sodium, 262.8±14.0 ppm of calcium and 15.2±11.77 50 51 ppm of magnesium.

52 India is the second largest producer of vegetables in the world next to China and accounts for about 15 53 per cent of the world's production of vegetables. The current production level is over 71 million tonnes and the total area under vegetable cultivation is around 6.2 million hectares which is about 3 per cent of the total area 54 under cultivation in the country. Abelmoschus esculentus (L.) commonly known as okra is an economically 55 56 important crop grown in tropical and sub tropical regions in the world including India. Globally, India ranks first in the production of okra with 5.78 million tonnes annually [10]. The major states in the production of okra in 57 India are Uttar Pradesh, Bihar, Orissa, West Bengal, Andhra Pradesh, Karnataka and Assam. There has been 58 a continuous increment in the production trend of okra in India for the past ten years [11]. 59

The studies on the irrigational effect of paperboard mill effluent on okra is meager and there has not much attention paid on the vegetable crop which render more economy. Keeping the aforementioned points in mind, the study has been designed to assess the influence of paper board mill effluent irrigation on growth and yield of okra.

64 2. MATERIAL AND METHODS

65

66 2.1. Experimental Design

67 Field experiment was conducted in Indian Tobacco Company - Paperboards and Specialty Papers 68 Division (ITC-PSPD) model farm, Thekkampatti, Mettupalayam, Coimbatore District, Tamil Nadu to assess the impact of ITC treated effluent and solid wastes on crop growth, yield and quality of okra and soil. The 69 experiment was a 7x2 factorial arranged in a randomized complete block design (RCBD) and replicated three 70 71 times. The treatment combinations consisted of seven amendments and two sources of irrigation water (well 72 water (I1) and effluent water (I2)). The seven amendments were T₁-Control (100 % NPK), T₂-FYM 25 t ha ¹+NPK, T₃-ETP Sludge 5 t ha⁻¹+NPK, T₄-Biochar 2.5 t ha⁻¹+NPK, T₅-Vermicompost 3.5 t ha⁻¹+NPK, T₆-73 Pressmud 6 t ha⁻¹+NPK and T₇-Fly ash 5 t ha⁻¹+NPK. Plant spacing used was 45 x 30 cm and irrigated at 74 75 weekly intervals.

76

78

77 2.2. Plant Biometric Observation

Plant height, number of leaves per plant, number of branches, internodal length, leaf area index were measured at different stages of plant growth. The height of the plant from the ground level to the tip of the main stem was measured at 30 and 60 days after sowing (DAS) and at harvest stage. Total number of fully opened leaves in a plant was recorded at 30, 60 DAS and at harvest stage. The total number of main branches whose origin is in the leaf axils and the main stem was taken from on 10 randomly selected plants at 30, 60 DAS and at harvest stage.

86 2.3. Yield and Quality Parameters

00

87 Individual fruit weight, fruit length, fruit girth, fruit yield and dry matter production (DMP) were recorded at matured stage of the plant. Fruit yield was calculated by weighing of all the fruits in the plants from each plot 88 and expressed in tones per hectare (t ha⁻¹). Five randomly selected plants were cut from the ground level for 89 90 the estimation of DMP. The plant samples were sun dried for three days followed by oven drying at 70 °C till 91 constant weight was obtained. The dry weight of the plant samples were recorded and expressed in kg ha⁻¹. 92 The leaf sample of 500 mg was taken and total phenol content in the leaves was estimated using Folin-Ciocalteau reagent and expressed as mg 100 g⁻¹ of the material [12]. Crude fibre content was estimated by the 93 94 method [13] and expressed in percentage. The protein content of fruits was estimated by the method 95 suggested by [14] and expressed in per cent.

96 2.4. Statistical Analysis

97

98 The data generated during this investigation for various characters were statistically analysed by the 99 method given by [15]. Results are presented and discussed at five per cent probability level uniformly. 100 Treatment differences that are not significant were noted as non significant (NS).

101 102 103

104 3. RESULTS AND DISCUSSION

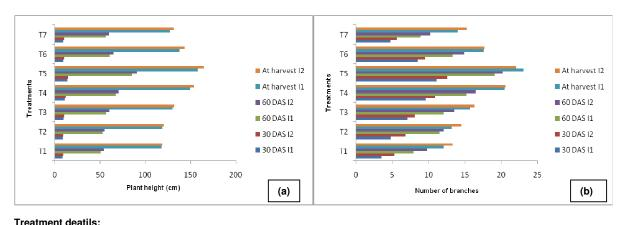
105

106 3.1. Plant Biometric Observation

Effluent irrigation produced taller and stronger plant than the well water irrigation. Among the treatments, VC + NPK had a favorable influence on plant growth attributes in okra at all the stages of growth period with effluent irrigation compared to well water irrigation (Fig. 1). This is because the treated effluent supplies appreciable amounts of plant nutrients than well water. Similarly [5] reported that effluent irrigated okra recorded higher plant height and yield than the well water irrigated okra.

In the present study, the vermicompost might have contributed all essential plant nutrients which 112 113 helped to maintain the soil moisture ultimately resulted in the promotion of the plant height of okra. Naiar and 114 Khan [16] reported that the application of vermicompost increased the number of clusters per plant, fruits per cluster, number of fruits per plant, mean fruit weight and yield in tomato. Kumar et al. [7] reported that low 115 116 concentration of the paper mill effluent increases the agronomical parameters such as seed germination, shoot length, root length, number of roots, root nodule, number of leaves, flowers, pods, pod length, dry weight and 117 chlorophyll content of T. foenum-graecum (fenugreek). Roseta and Innocent [17] found that agro industrial 118 119 effluents and agricultural wastes like poultry manure increased the growth parameters like plant height, number of leaves per plant, stem girth and dry matter of the okra in different combinations. 120





122 123 124 125

126

127

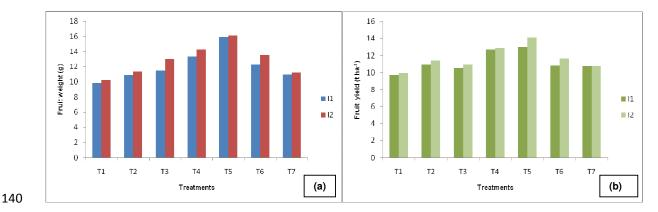
128 129 T_1 - Control (100 % NPK), T_2 - FYM + NPK, T_3 - ETP sludge + NPK, T_4 - BC + NPK, T_5 - VC + NPK, T_6 - PM + NPK, T_7 - FA + NPK

Fig. 1. Effect of treated paperboard mill effluent irrigation and solid waste on plant height (a) and number of branches (b) of okra

130 3.2. Yield Parameters

131 Application of vermicompost along with NPK had favorable influence on yield attributing characters of okra viz., fruit weight, fruit length and fruit girth with effluent irrigation. The plot receiving vermicompost and NPK 132 and effluent irrigation gave the highest fruit weight and fruit yield compared to other treated plots (Fig. 2). This 133 could be due to increased level of major nutrients in the effluent which might have contributed to higher fruit 134 yield of okra. Similar observations were recorded in cowpea [18]. Nerium oleander flowering plant was irrigated 135 136 with distillery spent wash of different concentrations and found that sprouting, growth and yield of plant was 137 very good (100 per cent) in 1:3 spent wash irrigation, while very poor (25 per cent) in 1:1 spent wash irrigation 138 and moderate (80 per cent) in 1:2 spent wash irrigation [19].

139



141 Treatment deatils:

142 T₁- Control (100 % NPK), T₂- FYM + NPK, T₃- ETP sludge + NPK, T₄- BC + NPK, T₅- VC + NPK, T₆- PM + NPK, T₇- FA + NPK 143

Fig. 2. Effect of treated paperboard mill effluent irrigation and solid waste on fruit weight (a) and yield (b) of okra

145 146

144

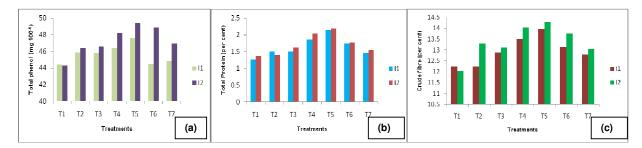
147 **3.3. Quality Parameters**

148

The quality parameters of okra *viz.*, total protein, total phenol and crude fibre content were higher in paperboard mill effluent irrigation when compared to well water irrigation. In okra, the quality parameters were better in plots receiving VC + NPK (Fig. 3). This might be due to combined use of treated effluent along with amendments, which might have provided enough nutrients with better physical and microbial environment and thus improving the soil fertility and ultimately resulted in improved quality parameters.

Similar results were also reported in radish and onion [20], chillies and brinjal when these crops were grown in organic amended soil along with paperboard mill effluent irrigation. In *Allium cepa*, application of vermicompost combined with mineral fertilizers increased the bulb qualities like bulb size, total number of bulbs and fresh weight of bulbs [21]. Najar *et al.* reported similar findings that the application of vermicompost increased the number of marketable fruits and in the same way decreased the non marketable fruits which were infested. Biochemical components of okra like crude proteins, crude fibre and crude carbohydrates were found maximum with 25 per cent paperboard mill effluent fertigation [22].

161



162

Fig. 3. Effect of treated paperboard mill effluent irrigation and solid waste on total phenol (a), total protein (b) and crude fibre (c) of okra

164 165

166 4. CONCLUSION

Application of vermicompost along with NPK under treated paperboard mill effluent irrigation had a favourable effect on the growth of okra. The yield attributes *viz.*, fruit length, fruit girth and individual fruit weight were significantly increased in VC + NPK under treated paperboard mill effluent irrigation. The yield increase was 37.8 per cent in okra under VC + NPK treatment than that of control 100 % NPK. The quality parameters of okra *viz.*, total phenol, crude fibre and total protein were not affected due to effluent irrigation along with solid waste application. But a slight increase was noticed in quality parameters. Based on the results, it could be concluded that the treated paperboard mill effluent can be used as an effective irrigation source with addition of vermicompost along with NPK. Treated effluent irrigation combined with vermicompost had provided necessary plant nutrients in the soil thereby, resulting in higher yield of okra. These findings conclude that the future perspective of treated effluent in agriculture is favourable due to its effect on increased crop yield and growth, but there is also a possible accumulation of various nutrients and heavy metals in soil and in the ground water that may cause potential problems after long term reclaimed wastewater irrigation.

180 **ACKNOWLEDGEMENTS**

Authors sincerely thank ITC-PSPD Kovai unit for granting financial support and Department of Environmental Sciences for providing laboratory facilities to conduct this study.

185 **REFERENCES**

179

181

- Hazarika S, Talukadar NC, Borah K, Barman N, Medhi BK, Thakuria D, Barooah AK. Long term effect
 of pulp and paper mill effluent on chemical and biological properties of a heavy textured acidic soil in
 Assam. J. Indian Soc. Soil Sci. 2007; 55: 45-51.
- Karthika V, Udayasoorian C, Praghadeesh M. Influence of Treated Paperboard Mill Effluent Irrigation on Soil Micro Flora and Enzyme Activities. Adv. Life Sci. 2016; 2103-2109.
- Dhevagi P, Rajannan G, Oblisami G. Effect of paper mill effluent on soil microflora of maize. J. Indus.
 Pollu. Contr. 2000; 16: 95-105.
- Saha N, Das AC, Mukherjee D. Effect of decomposition of organic matter on the activities of microorganisms and availability of nitrogen, phosphorus and sulphur in soil. J. Indian Soc. Soil Sci. 195; 43: 210-215.
- Udayasoorian C, Ponmani S. Effect of treated paperboard mill effluent irrigation on soil health and yield of vegetable crops. J. Environ. Res. Develop. 2009; 3(3):879-889.
- 198 6. Udayasoorian C, Prabu PC, Mini K. Influence of composted bagasse pith and treated paper mill 199 effluent irrigation on groundnut. Madras Agric. J. 2004; 91(1-3):126-129.
- Kumar V, Chopra AK, Pathak C, Pathak S. Agro-potentiality of paper mill effluent on the characteristics of *Trigonella foenum-graecum* L. (Fenugreek). New York Sci. J. 2010; 3(5):68-77.
- Kuzhali SS, Manikandan N, Kumuthakalavalli R. Physico chemical and biological parameters of paper industry effluent. J. Nat. Prod. Plant Resour. 2012; 2(3):445-448.
- Manika D, Singh S, Tanti B. Biochemical analysis of paper mill effluent and microbial degradation of phenol. Intl. J. Sci Res. 2013; 2(4):73-76.
- Food and Agricultural Organization. Food and agricultural commodities production database, 2011;
 Rome, Italy.
- 11. Indian Horticulture Database. National horticulture board, Ministry of Agriculture, Government of India, 2011; p.296.
- 210 12. Malick CP, Singh MB. Plant enzymology and Histoenzymology. Kalyani publishers, New Delhi, 1980;
 p.286.
- 13. Chopra SL, Kanwar JS. Analytical Agricultural Chemistry. Kalyani Publishers, New Delhi, 1982; p.162.
- 14. Lowry OH, Rosebrough NJ, Farr AL, Randall RJ. Protein measurement with the Folin phenol reagent.
 J. Biol. Chem. 1951; 193(1): 265-275.
- 215 15. Gomez KA, Gomez AA. Statistical procedures for agricultural research. John Wiley and Sons, New
 216 Delhi, 1984; p.680.
- 16. Najar IA, Khan AB. Effect of vermicompost on growth and productivity of Tomato (*Lycopersicon esculentum*) under field conditions. Acta Biol Malaysian. 2013; 2(1): 12-21.

- 17. Roseta EC, Innocent IC. Agro industrial effluents and agricultural wastes effects on soil chemical properties and yield of okro (*Abelmosclus esculentus* I. Moench). J. Environ. Earth Sci. 2012; 2(5): 85-89.
- 18. Chopra AK, Srivastava S, Kumar V. Comparative study on agro-potentiality of paper mill effluent and synthetic nutrient (DAP) on *Vigna unguiculata* L. (Walp) Cowpea. J. Chem. Pharm. Res. 2011; 3(5):151-165.
- 19. Chandraju S, Thejovathi C, Chidan Kumar CS. Experimental study on the reuse of distillery spent wash
 on sprouting, growth and yield of *Nerium oleander* (Apocynaceae) flowering plant. Intl. J. Pharm.
 Chem. Biol. Sci. 2012; 2(4):588- 594.
- 228 20. Srivastava RK. Effect of Paper Mill Effluent on Seed Germination and Early Growth Performance of Radish and Onions. J. Ecotoxicol. Environ. Monit. 1991; 1(1): 13-18
- 230 21. Srivastava P, Gupta M, Upadhyay R, Sharma S, Shikha S, Singh N, Tewari S, Singh B. Effects of combined application of vermicompost and mineral fertilizer on the growth of *Allium cepa* L. and soil fertility. Z. Pflanzenernähr. Bodenk.175: 2012; 101-107.
- 233 22. Kumar V, Chopra AK. Ferti-irrigational effect of paper mill effluent on agronomical characteristics of
 234 Abelmoschus esculentus L. (Okra). Pak. J. Bio. Sci. 2013; 16(22):1426-1437.